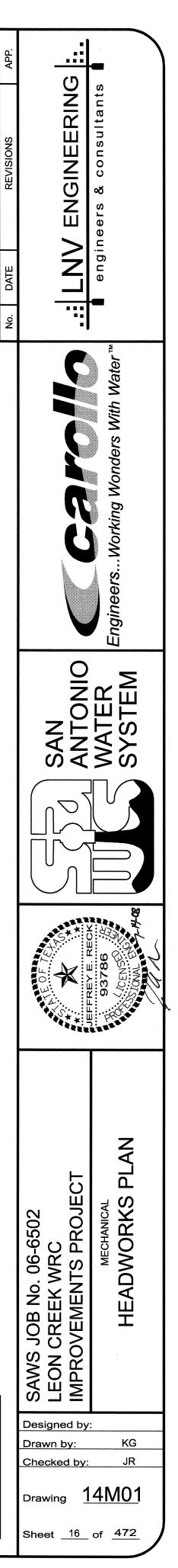


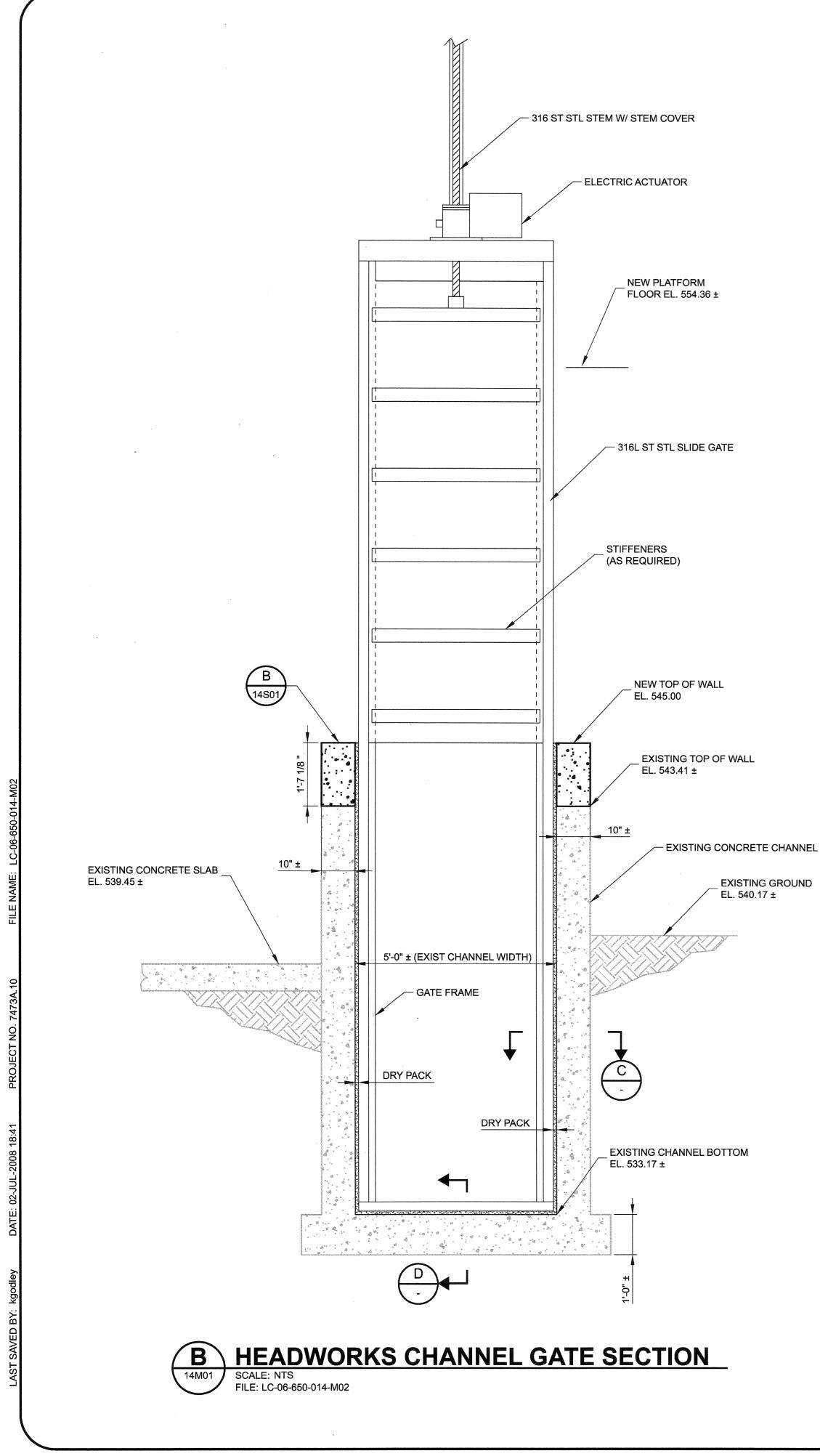
|--|

- 8 FOR NEW PLATFORM DETAILS, SEE SHEETS 14S01, 14S03, AND 14S04.

- 1. ALL EXISTING DIMENSIONS AND ELEVATIONS ARE APPROXIMATE, BASED ON
- 2. HEADWORKS CHANNEL SHALL REMAIN IN OPERATION DURING THE CONSTRUCTION
- 3. HEADWORKS CHANNEL SHALL BE ISOLATED AND DRAINED FOR THE GATE FRAME INSTALLATION (LC-HING01). FOR A PROPOSED CONSTRUCTION SEQUENCE REFER TO SPECIFICATION SECTION 01140 WORK RESTRICTIONS.
- 4. NEW ELECTRIC MOTOR OPERATORS AND MOUNTING PLATES SHALL BE INSTALLED ON EXISTING GATES LC-HING02, LC-HING03, LC-HING04, LC-HING05, LC-HING05

CONTRACT DOCUMENTS DATED JULY 2008. AS PART OF THE BIDDING DOCUMENTS (DRAWINGS AND SPECIFICATIONS) AND SUBSEQUENTLY ISSUED ADDENDA HAVE BEEN MERGED INTO ONE CONFORMING SET OF DOCUMENTS FOR THE CONVENIENCE OF THE CONTRACTOR. THE "CONFORMED" DOCUMENTS ARE FOR REFERENCE ONLY AND ARE NOT CONTRACT DRAWINGS. IF INCONSISTENCIES OR AMBIGUITIES BETWEEN "CONFORMED" DOCUMENTS AND CONTRACT DOCUMENTS ARE FOUND, THE CONTRACT DOCUMENTS SHALL GOVERN.



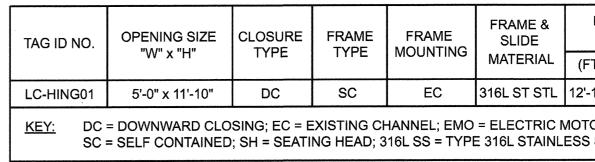


### NOTES:

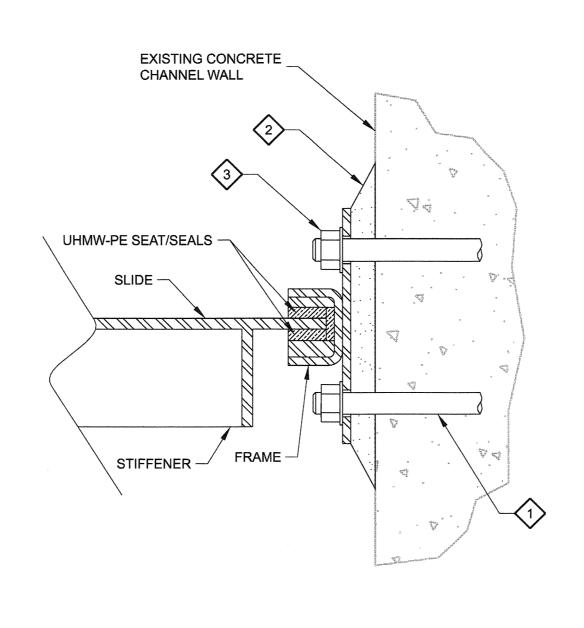
- AVAILABLE INFORMATION.

- OF THE NEW WALL.

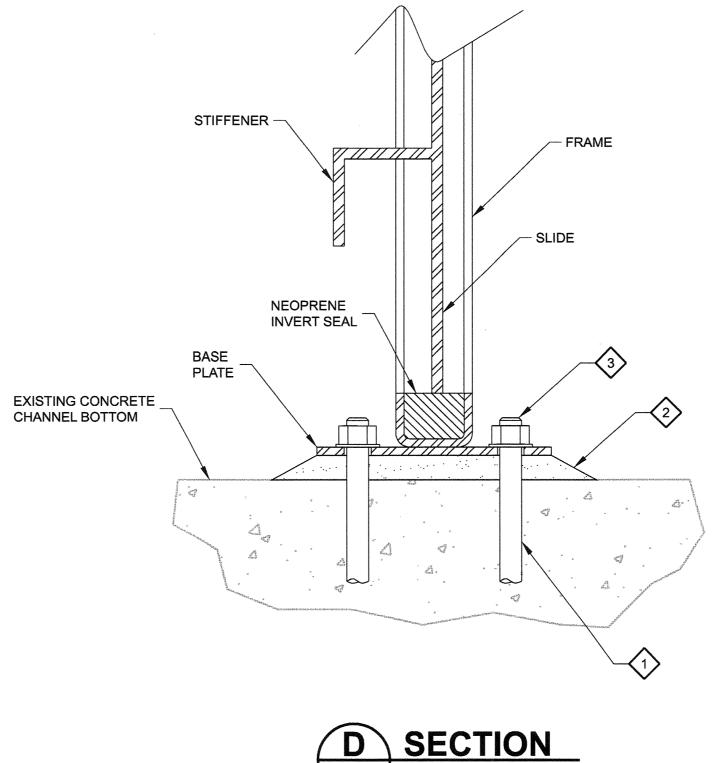
## KEY NOTES:











1. ALL EXISTING DIMENSIONS AND ELEVATIONS ARE APPROXIMATE, BASED ON

2. CONTRACTOR SHALL FIELD VERIFY DIMENSIONS OF EXISTING CHANNEL AND CHANNEL WALL PLUMBNESS FOR NEW GATE FRAME.

3. FOR CHANNEL STRUCTURAL IMPROVEMENTS, SEE SHEET 14S01. FOR NEW PLATFORM SEE SHEETS 14S01 AND 14S03.

3. HEADWORKS CHANNEL SHALL REMAIN IN OPERATION DURING THE CONSTRUCTION

4. HEADWORKS CHANNEL SHALL BE ISOLATED AND DRAINED FOR THE INSTALLATION OF THE GATE FRAME. WORK INSIDE THE CHANNEL SHALL NOT EXCEED 8 HOURS PER DAY (INCLUDING PLACEMENT AND REMOVAL OF TRAFFIC PLATE AND SAND BAGS). FOR A PROPOSED CONSTRUCTION SEQUENCE REFER TO SPECIFICATION SECTION 01140 WORK RESTRICTIONS.

USE EPOXY ADHESIVE ANCHORS PER SPECIFICATION 03055 OF SUFFICIENT LENGTH AND QUANTITY TO ANCHOR GATE PER MANUFACTURER'S RECOMMENDATIONS.

2 PLACE DRY PACK GROUT UNDER BASE PLATE/FRAME.

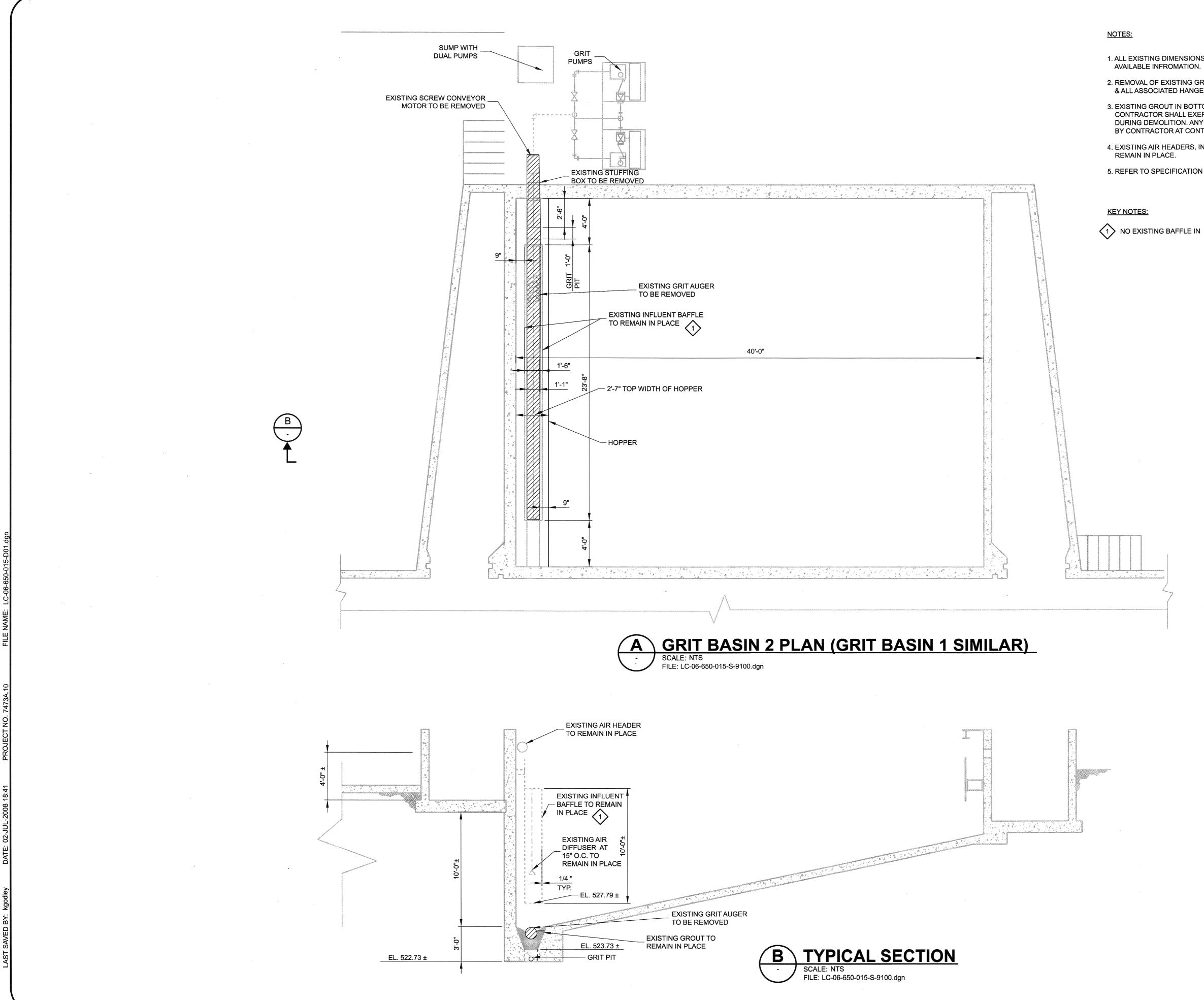
3 USE STAINLESS STEEL (TYPE 316) HARDWARE.

	FRAME	FRAME & SLIDE		SIGN AD	STEM TYPE	STEM MATERIAL	TYPE OF OPERATOR			
	MOUNTING	MATERIAL	(FT)	(TYPE)	ITPE		OF ERVIOR			
	EC	316L ST STL	12'-10"	SH	RS	316 ST STL	EMO			
CHANNEL; EMO = ELECTRIC MOTOR OPERATOR; RS = RISING STEM; ; 316L SS = TYPE 316L STAINLESS STEEL; 316 SS = TYPE 316 STAINLESS STEEL.										

# HEADWORKS CHANNEL GATE SCHEDULE



CONTRACT DOCUMENTS DATED JULY 2008. AS PART OF THE BIDDING DOCUMENTS (DRAWINGS AND SPECIFICATIONS) AND SUBSEQUENTLY ISSUED ADDENDA HAVE BEEN MERGED INTO ONE CONFORMING SET OF DOCUMENTS FOR THE CONVENIENCE OF THE CONTRACTOR. THE "CONFORMED" DOCUMENTS ARE FOR REFERENCE ONLY AND ARE NOT CONTRACT DRAWINGS. IF INCONSISTENCIES OR AMBIGUITIES BETWEEN "CONFORMED" DOCUMENTS AND CONTRACT DOCUMENTS ARE FOUND, THE CONTRACT DOCUMENTS SHALL GOVERN.



1. ALL EXISTING DIMENSIONS AND ELEVATIONS ARE APPROXIMATE, BASED ON

2. REMOVAL OF EXISTING GRIT AUGERS SHALL INCLUDE REMOVAL OF AUGER & ALL ASSOCIATED HANGERS, BRACKETS, AND BEARINGS


3. EXISTING GROUT IN BOTTOM OF GRIT HOPPERS SHALL NOT BE REMOVED. CONTRACTOR SHALL EXERCISE CARE TO NOT DAMAGE EXISTING GROUT DURING DEMOLITION. ANY DAMAGES TO EXISTING GROUT SHALL BE REPAIRED BY CONTRACTOR AT CONTRACTORS EXPENSE.

4. EXISTING AIR HEADERS, INFLUENT BAFFLES, AND AIR DIFFUSERS SHALL

5. REFER TO SPECIFICATION SECTION 01140 WORK RESTRICTIONS.

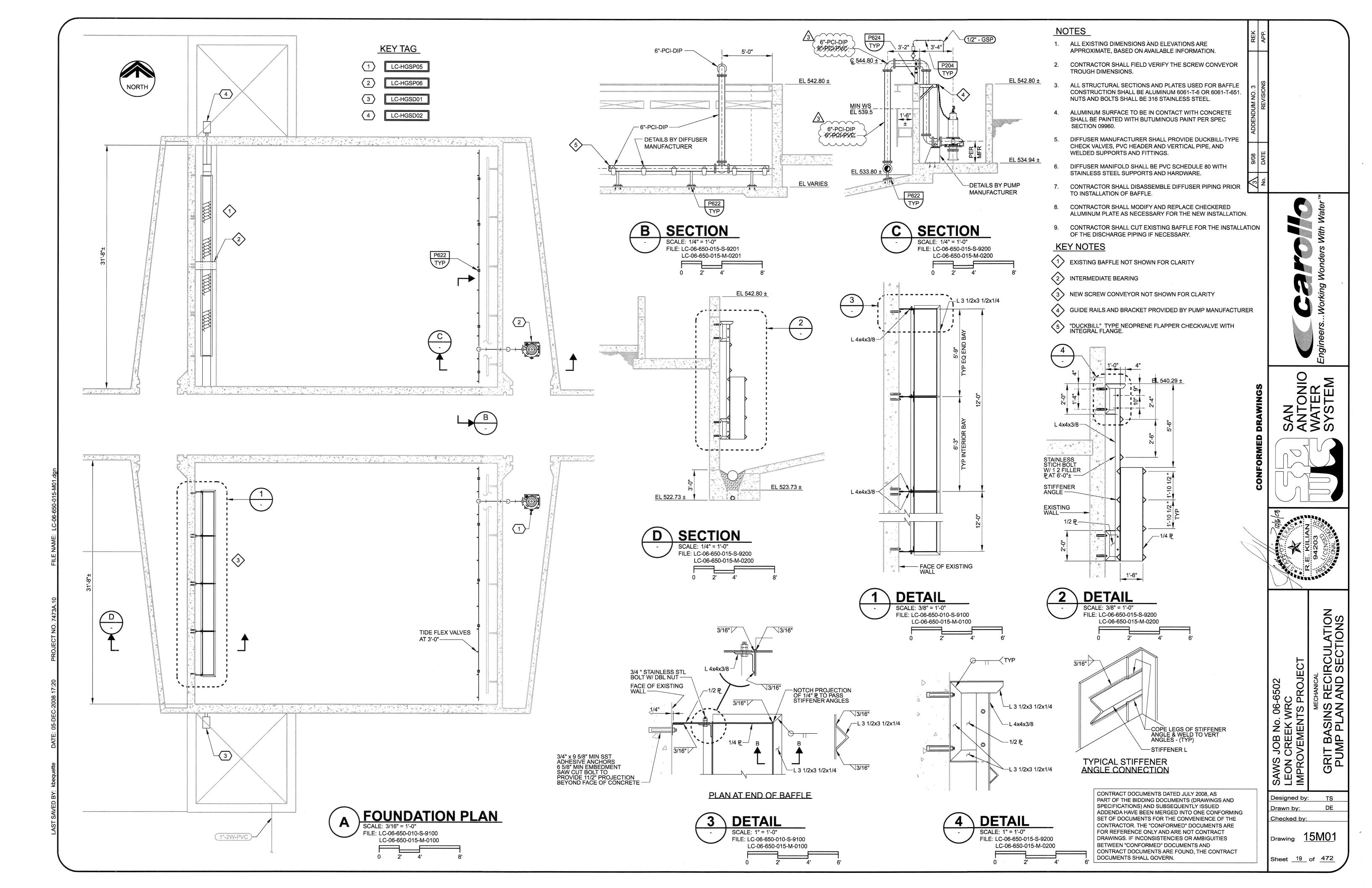
1 NO EXISTING BAFFLE IN GRIT BASIN NO. 1.

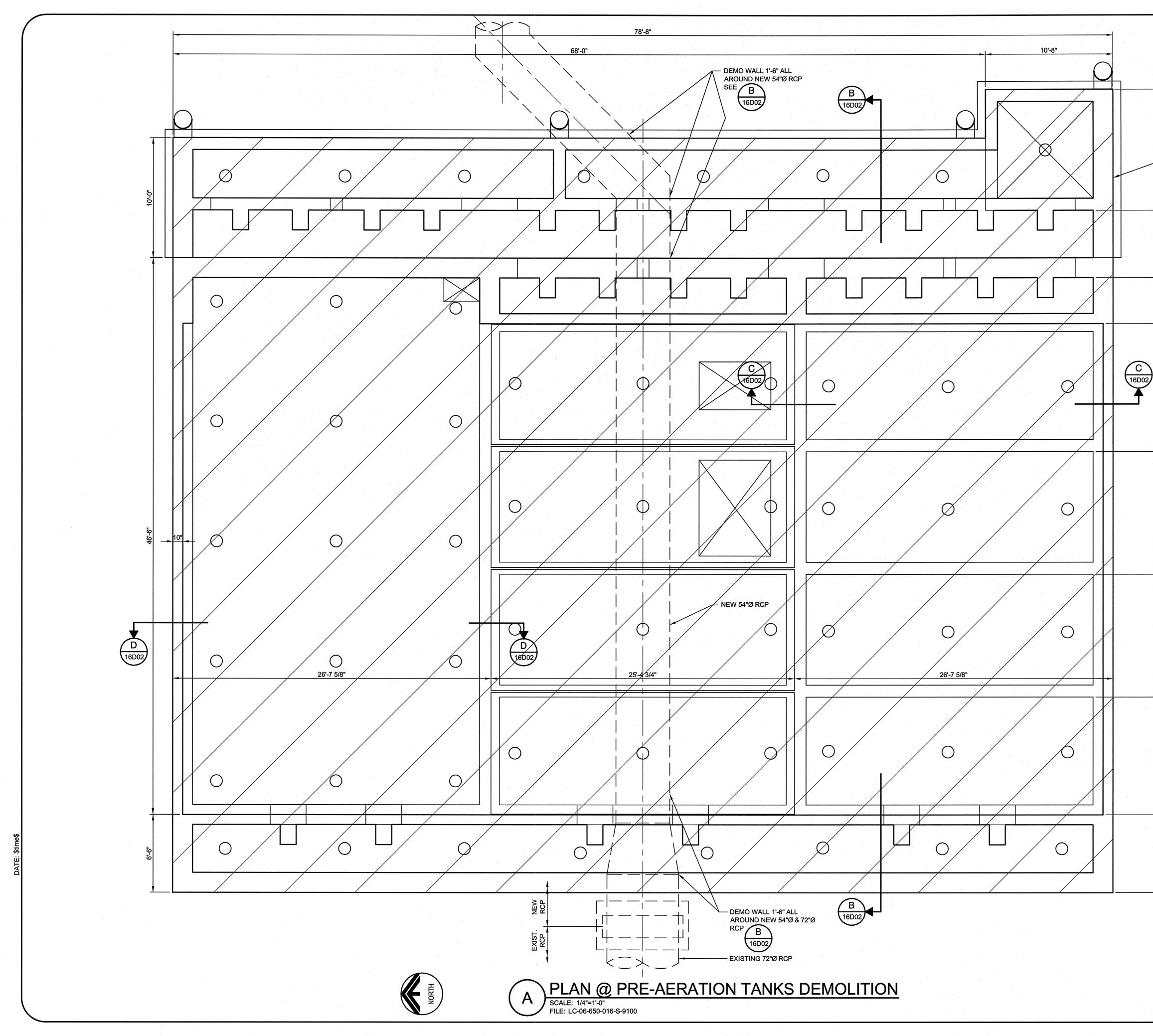


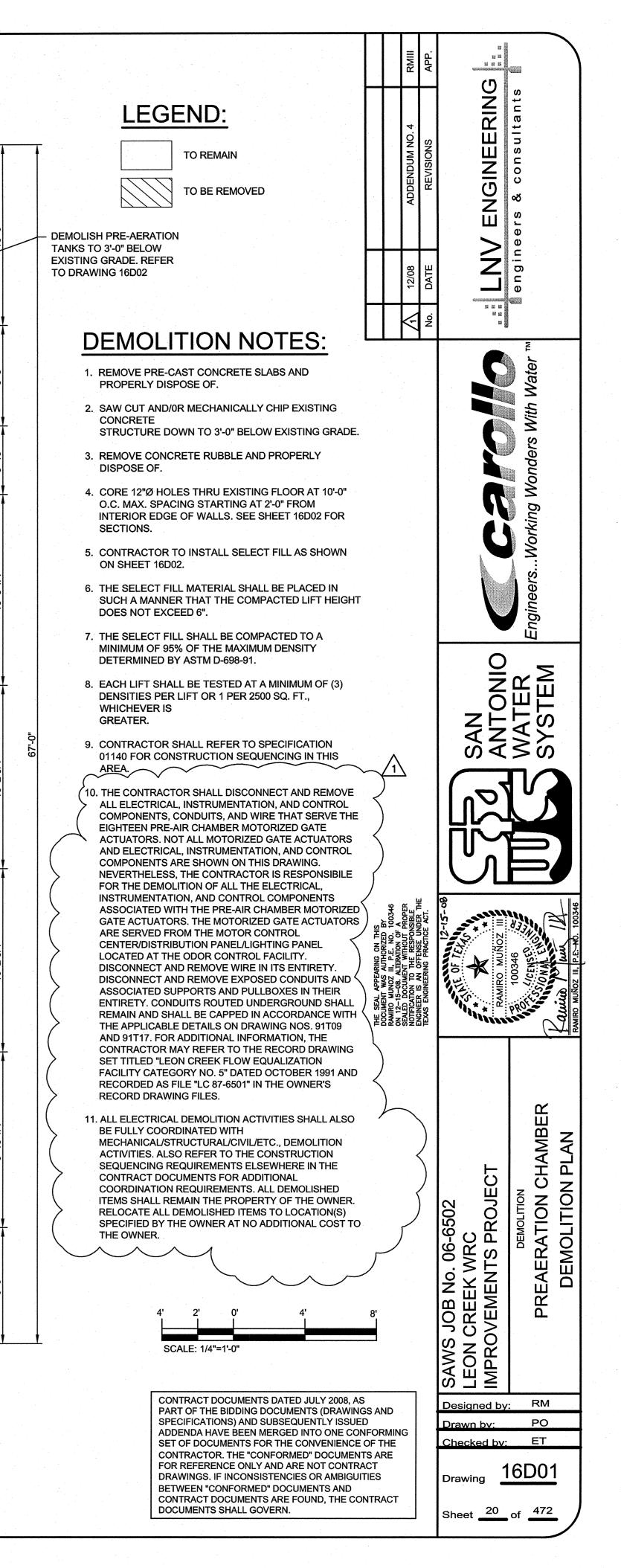


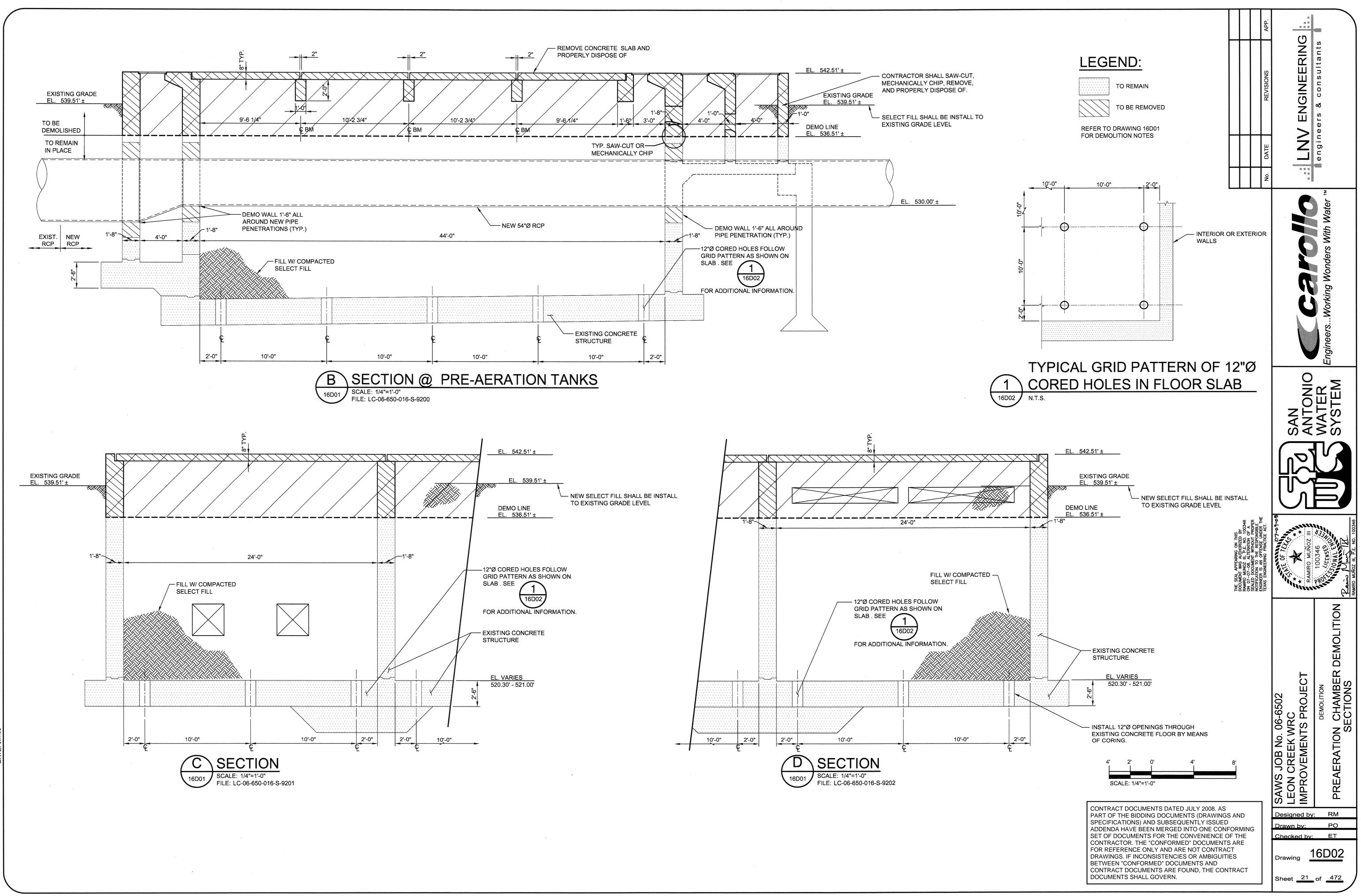
Sheet <u>18</u> of <u>472</u>

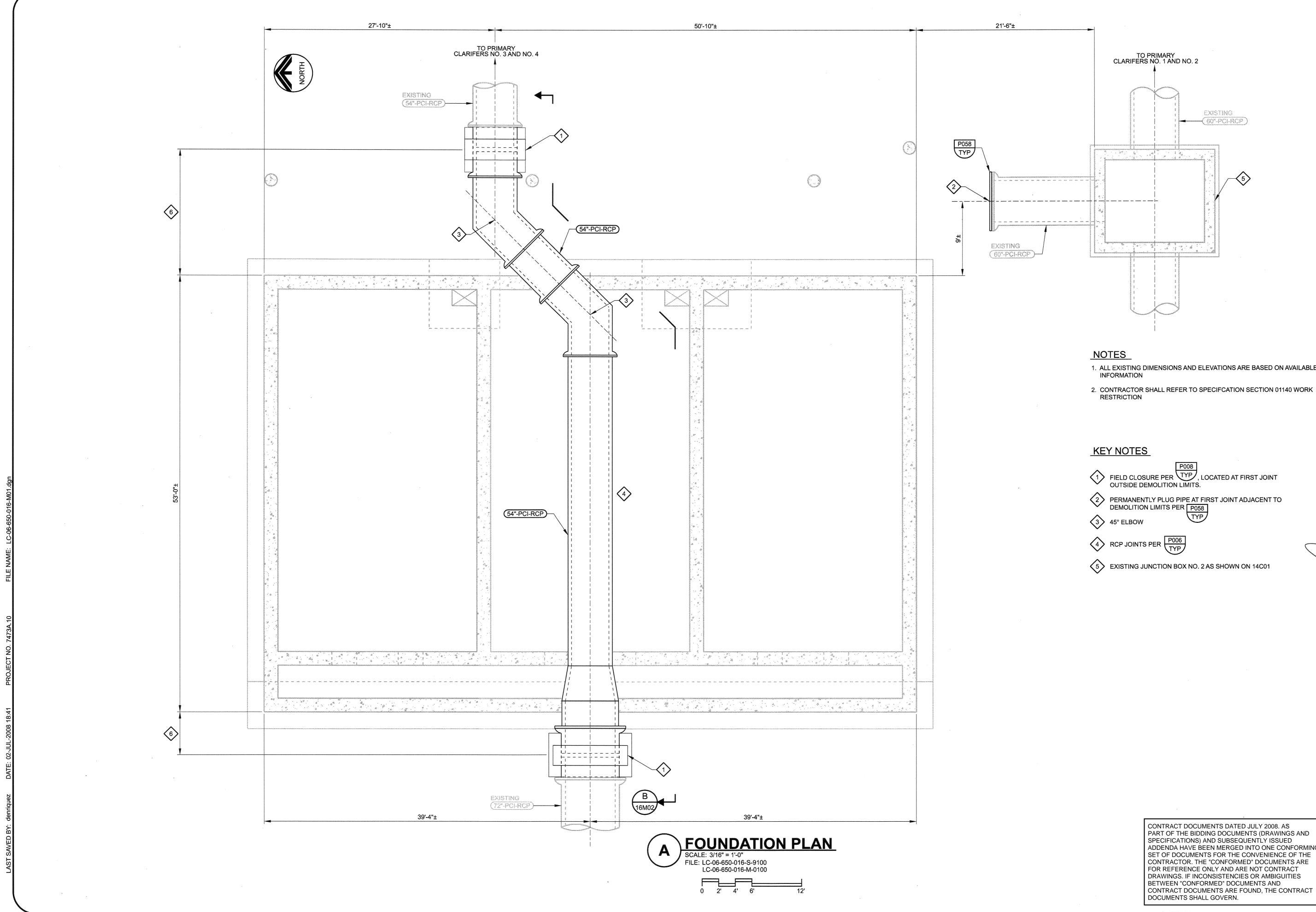
CONTRACT DOCUMENTS DATED JULY 2008. AS PART OF THE BIDDING DOCUMENTS (DRAWINGS AND SPECIFICATIONS) AND SUBSEQUENTLY ISSUED ADDENDA HAVE BEEN MERGED INTO ONE CONFORMING SET OF DOCUMENTS FOR THE CONVENIENCE OF THE CONTRACTOR. THE "CONFORMED" DOCUMENTS ARE FOR REFERENCE ONLY AND ARE NOT CONTRACT DRAWINGS. IF INCONSISTENCIES OR AMBIGUITIES BETWEEN "CONFORMED" DOCUMENTS AND CONTRACT DOCUMENTS ARE FOUND, THE CONTRACT DOCUMENTS SHALL GOVERN.







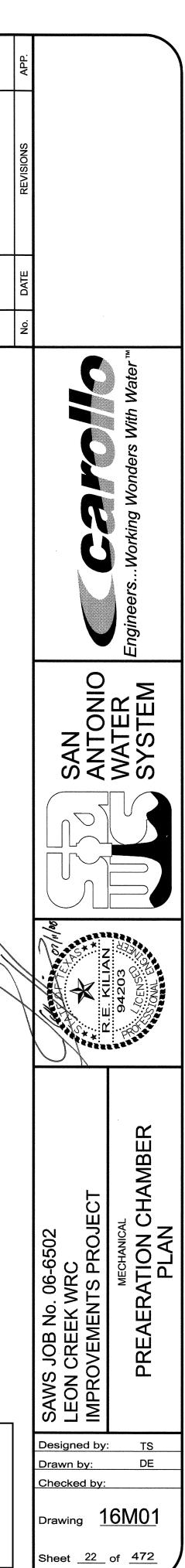


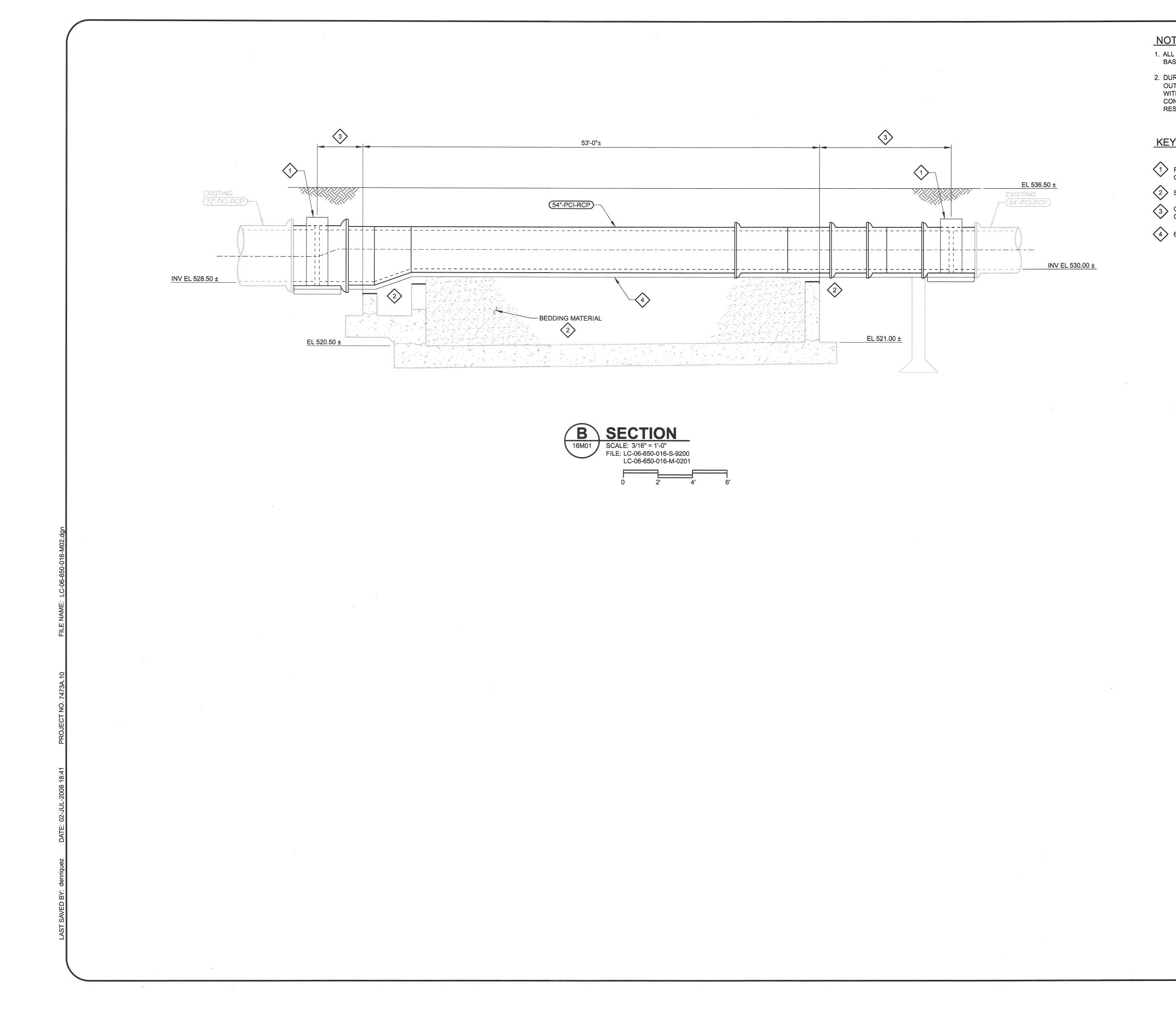


- 1. ALL EXISTING DIMENSIONS AND ELEVATIONS ARE BASED ON AVAILABLE INFORMATION
- 2. CONTRACTOR SHALL REFER TO SPECIFCATION SECTION 01140 WORK RESTRICTION

$\langle 1 \rangle$	FIELD CLOSURE PER TYP, LOCATED AT FIRST JOINT OUTSIDE DEMOLITION LIMITS.
$\langle 2 \rangle$	PERMANENTLY PLUG PIPE AT FIRST JOINT ADJACENT TO DEMOLITION LIMITS PER P058
$\langle 3 \rangle$	45° ELBOW
$\langle 4 \rangle$	RCP JOINTS PER TYP
$\mathbf{\Lambda}$	

ART OF THE BIDDING DOCUMENTS (DRAWINGS AND SPECIFICATIONS) AND SUBSEQUENTLY ISSUED ADDENDA HAVE BEEN MERGED INTO ONE CONFORMING SET OF DOCUMENTS FOR THE CONVENIENCE OF THE CONTRACTOR. THE "CONFORMED" DOCUMENTS ARE FOR REFERENCE ONLY AND ARE NOT CONTRACT DRAWINGS. IF INCONSISTENCIES OR AMBIGUITIES BETWEEN "CONFORMED" DOCUMENTS AND CONTRACT DOCUMENTS ARE FOUND, THE CONTRACT DOCUMENTS SHALL GOVERN.





		APP.	
<ol> <li>ALL EXISTING DIMENSIONS AND ELEVATIONS ARE APPROXIMATE, BASED ON AVAILABLE INFORMATION</li> <li>DURING CONSTRUCTION, CLARIFIERS NO. 3 AND NO. 4 MUST BE TAKEN OUT OF SERVICE. CONTRACTOR SHALL COORDINATE CONSTRUCTION WITH WORK AT PRIMARY SLUDGE PUMP STATION NO. 2 FOR A PROPOSED CONSTRUTION SEQENCE REFER TO SPECIFCATION SECTION 01140 WORK RESTRICTION</li> </ol>		REVISIONS	
KEY NOTES FIELD CLOSURE PER TYP, LOCATED AT FIRST JOINT OUTSIDE DEMOLITION LIMITS.		DATE	
<ul> <li>SELECT FILL COMPACTED TO 95% COMPACTION.</li> <li>CONTRACTOR SHALL LOCATE FIRST JOINT IN THE FIELD.</li> </ul>		No.	
Voutsube demolition limits.         Voutsube demolition material         Image: Constraint of the state			EngineersWorking Wonders With Water
			SYSTEM
		1/1	R.E. KILL
			SAWS JOB No. 06-6502 LEON CREEK WRC IMPROVEMENTS PROJECT MECHANICAL MECHANICAL PREAERATION CHAMBER SECTION AND DETAILS
CONTRACT DOCUMENTS DATED JULY 2008. AS PART OF THE BIDDING DOCUMENTS (DRAWINGS AND SPECIFICATIONS) AND SUBSEQUENTLY ISSUED ADDENDA HAVE BEEN MERGED INTO ONE CONFORM SET OF DOCUMENTS FOR THE CONVENIENCE OF TH CONTRACTOR. THE "CONFORMED" DOCUMENTS ARE FOR REFERENCE ONLY AND ARE NOT CONTRACT DRAWINGS. IF INCONSISTENCIES OR AMBIGUITIES BETWEEN "CONFORMED" DOCUMENTS AND	/ING IE		Designed by: TS Drawn by: DE Checked by: Drawing 16M02
CONTRACT DOCUMENTS ARE FOUND, THE CONTRACT DOCUMENTS SHALL GOVERN.	СТ		Sheet <u>23</u> of <u>472</u>